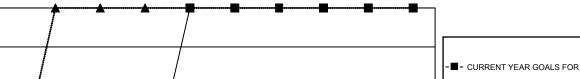
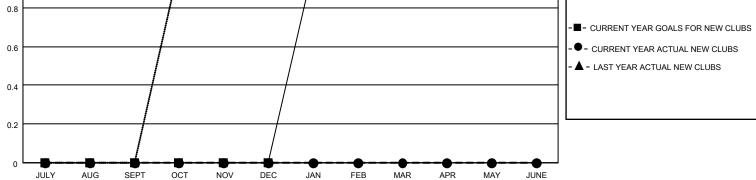
MONTHLY MEMBERSHIP PROGRESS REPORT

LOCATION MASSACHUSETTS

District 33 S

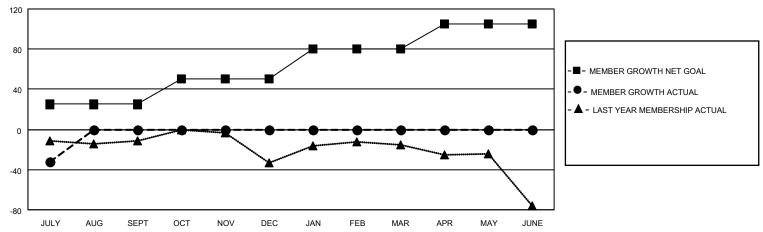
Clubs				Members				
	RESULTS FOR	R 2020-2021		RESULTS FOR 2020-2021				
QUARTER	NEW CLUB GOAL	NEW CLUBS	DROPPED CLUBS	QUARTER MEMBI	ER GROWTH NET GOAL	MEMBER GROWTH ACTUAL	DROPPED MEMBERS ACTUAL (including transfers)	
JULY/AUG/SEPT	0	0	1	JULY/AUG/SEPT	25	7	37	
OCT/NOV/DEC	0	0	0	OCT/NOV/DEC	25	0	0	
JAN/FEB/MAR	1	0	0	JAN/FEB/MAR	30	0	0	
APR/MAY/JUNE	0	0	0	APR/MAY/JUNE	25	0	0	





GOALS AND ACTUAL MEMBERS CUMULATIVE

GOALS AND ACTUAL NEW CLUBS CUMULATIVE



DROPPED CLUBS: 1		2 CLUBS OF 48 ADDED 1 OR MORE NEW MEMBERS	GENDER DISTRIBUTION		
		INEV WEWBERG	MALE	1,014 (63.93%)	
			FEMALE	572 (36.07%)	
DROPPED MEMBERS				,	
DECEASED	4	CLICK HERE FOR CUMULATIVE	TOTAL FAMILY UNIT MEMBERS		249
CLUB CANCELLED 1 OTHER 32		MEMBERSHIP DATA	FAMILY MEMBERS PAYING HALF		400
					129
TOTAL	37		DOLO		

Results as of: 7/31/2020